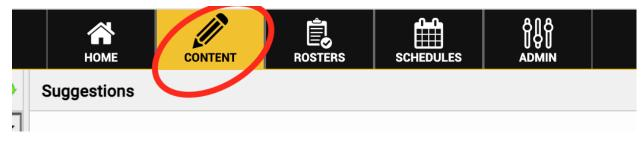
## **Try-Out Lists in MB Sports (NHHA Website)**

- 1. log in on NHHA home page
- 2. Click on Control Panel



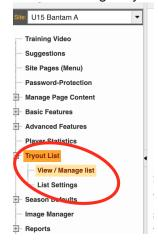
3. Click on Content



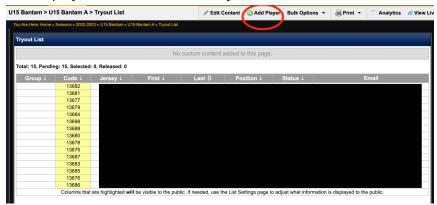
4. Select team from drop down list



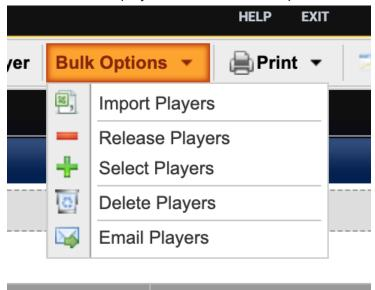
5. Click on Manage Try-out List and then View/Manage list



6. To add players select the "Add Player" button



7. To delete/release players select the "Bulk Options" menu



\*\*\*For additional support watch these videos\*\*\*